

TROPICAL AGRICULTURAL SCIENCE

Journal homepage: http://www.pertanika.upm.edu.my/

Performance of Climbing Perch (*Anabas testudineus*) and Bok Choy (*Brassica chinensis*) in Aquaponics Systems Using Nutrient Film Technique in Indonesian Small-scale Livestock

Achmad Arif Syarifudin¹, Prayogo¹, Suciyono^{1*}, Hapsari Kenconojati¹, Muhammad Browijoyo Santanumurti^{2,3}, Arafik Lamadi⁴ and Ciptaning Weargo Jati⁵

¹Aquaculture Study Program, School of Health and Life Science, Universitas Airlangga, 68422 Banyuwangi, East Java, Indonesia
 ²Department of Aquaculture, Faculty of Fisheries and Marine, Universitas Airlangga, 60115 Surabaya, East Java, Indonesia
 ³Department of Marine Biology, Faculty of Marine Sciences King Abdulaziz University, 21589 Jeddah, Mekkah, Kingdom of Saudi Arabia
 ⁴Aquaculture Study Program, Faculty of Fisheries and Marine, Gorontalo University, 96128 Gorontalo, Indonesia
 ⁵Aquaculture Study Program, Faculty of Agriculture, Universitas Lampung, 35141, Lampung, Indonesia

ABSTRACT

The Nutrient Film Technique (NFT) in aquaponics is a closed aquaculture system favored by Indonesian aquaculturists due to its environmental friendliness and can be applied on a small scale. Climbing perch (*Anabas testudineus*) has the potential to be cultured in this system as small-scale livestock. This research aims to determine the performance of the NFT aquaponics system of *Anabas testudineus* and *Brassica chinensis* with different stock densities. A completely randomized design within four stock density treatments and five replications was applied to this study. The results showed that the specific growth

ARTICLE INFO

Article history: Received: 29 March 2023 Accepted: 26 May 2023 Published: 27 November 2023

DOI: https://doi.org/10.47836/pjtas.46.4.19

E-mail addresses:

achmad.syarifudin@japfa.com (Achmad Arif Syarifudin) prayogo@fpk.unair.ac.id (Prayogo) suciyono@fpk.unair.ac.id (Suciyono) hapsari@fpk.unair.ac.id (Hapsari Kenconojati) m.browijoyo.s@fpk.unair.ac.id (Muhammad Browijoyo Santanumurti) arafik_lamadi@ung.ac.id (Arafik Lamadi) ciptaning.jati@fp.unila.ac.id (Ciptaning Weargo Jati) *Corresponding author

rate, survival rate, and feed conversion rate (FCR) of *A. testudineus* differed significantly across treatments (p < 0.05). The best performance of specific growth rate (1.96 \pm 0.15%), FCR (1.31 \pm 0.13), and survival rate (88 \pm 4.69%) were shown in the second treatment (50 fish/tank). On the other hand, the fourth treatment (100 fish/tank) yielded the tallest *B. chinensis* at 20.7 \pm 0.90 cm and a leaf number of 10.68 \pm 0.28. Higher fish stocking density resulted in a slower fish

ISSN: 1511-3701 e-ISSN: 2231-8542

© Universiti Putra Malaysia Press

growth rate but a faster plant growth rate. It can be concluded that the aquaponics system of NFT with a density of 50 fish/tank could be applied to small-scale livestock. The amount of organic matter that plant roots can use as nutrients is the factor that determines the growth rate of *B. chinensis*.

Keywords: Aquaponics, climbing perch, Nutrient Film Technique, stocking density

INTRODUCTION

Anabas testudineus is an economically important fish with high nutritional value in South and Southeast Asia, including Indonesia (Agustinus & Minggawati, 2020; Ahmadi et al., 2021; Khatun et al., 2019). In Indonesia, this fish is the main ingredient for processing local typical food on Borneo island, where the total demand in 2017 was more than six thousand tons (Lemae & Lasmi, 2019). The increasing demand causes the availability of this fish at consumption size to decrease (Hidayat et al., 2016). The climbing perch can be cultured in closed system cultivation, although Indonesian farmers still rarely cultivate this species. In conventional aquaculture, A. testudineus has slow growth (Ahmed et al., 2015; Kohinoor et al., 2009) due to several factors, including sex, genetics, age, water quality, stocking density, and feeding type (Ahmed et al., 2015; Susila, 2016). Technically, a closed system culture is more environmentally friendly, especially due to the minimized use of water, land, and total organic matter wasted on the environment (Hu et al., 2015; Nurvadi et al., 2009).

Aquaponics is combined aquaculture and hydroponics in a single system (Anantharaja et al., 2017; Resh, 2022), it can maintain water balance by the plants (Ebeling & Timmons, 2012; Hu et al., 2015), continuously reduce the waste produced by fish through low-level organisms. However, low dissolved oxygen (DO) hindered closed systems such as aquaponics. Hence, only certain species could survive (Uddin et al., 2016). This system allows for cultivating A. testudineus fish with low or medium stocking densities (Kohinoor et al., 2007; Uddin et al., 2016). Anabas testudineus has an extra organ (labyrinth) that allows them to live in low DO levels of 0.12-3.80 mg/L (Akbar et al., 2016; Maidie et al., 2015).

However, water quality, including DO, affects fish's survival and growth (Putra et al., 2016). Increased stocking density is a profitable method of intensifying cultivation. However, information about the cultivation of this fish in aquaponics systems with high stocking densities is still lacking. This research cultured A. testudineus in a closed system with different stocking densities to determine the best growth rate, survival rate, and feed efficiency due to a lack of information on the subject. Research related to A. testudineus in aquaponics systems has been reported by combining it with other plants such as malabar spinach (Basella alba) or cum spinach (Spinacia oleracea) (Anantharaja et al., 2017; Subhasmita et al., 2021).

However, the aquaponic combination between *A. testudineus* and bok choy (*Brassica chinensis*) has not been reported. Bok choy, or Chinese cabbage, is a plant with high demand for consumption and good nutritional content (Wu et al., 2019). The use of *B. chinensis* in aquaponics has been widely practiced, such as tilapia or bonylip barb fish, because these plants do not need large spaces for cultivation (Albani et al., 2023; Hadiroseyani et al., 2023). This research is expected to be able to determine the performance of climbing perch (A. testudineus) and bok choy (B. chinensis) in aquaponics systems using NFT in Indonesian small-scale livestock. NFT is an aquaponic system that continuously flows water over the plant's root from the fish tank (Setiawan, 2018). NFT is used in this study for its benefits, such as being widely used, uniform nutrient concentration, faster plant growth, and adequate water supply (Wibisono & Kristyawan, 2021). Furthermore, correlations between fish production parameters and water quality, as well as plant growth, were investigated.

MATERIALS AND METHODS

Time and Place

This research was carried out in a smallscale closed system rearing tank at Airlangga University, Banyuwangi Campus, East Java, from February to April 2021 and was conducted in accordance with Law No. 18 of 2002 on the National System for Research, Development, and Application of Science and Technology of the Republic of Indonesia. The research was conducted with the approval of the School of Health and Life Sciences, Universitas Airlangga (Letter of Assignment from the Academic Vice Director of the School of Health and Life Sciences, Universitas Airlangga, 193/UN3.1.16/KP/2021).

Fish Origin and Husbandry

Approximately 1,250 *A. testudineus* seeds with an average weight of 3.13 ± 0.09 g from fish farmers in Demak, Central Java, Indonesia, were used in this study. The biomass was maintained for sixty days in plastic buckets (water volume 70 L). The temperature of the water and DO was maintained between 24.7–28.9°C and 4.12–5.25 mg/L. At the same time, the pH parameters ranged from 7.2 to 7.4. Commercial fish feed (PF 1000TM, Prima Feed, Indonesia) was used during rearing (Table 1).

Table 1
The commercial fish feed content in this study

Content	Percentage (%)		
Protein	39		
Fat	5		
Fiber	6		
Ash	12		
Water	10		

Note. Size = 1.3-1.7 mm

Research Design

A completely randomized design (CRD) was used to treat differences in stocking density. Four treatments and five replications were performed, where the first treatment (T1) was filled with 25 seeds stocking density, the second treatment (T2) had 50 seeds, the third (T3), and the fourth treatment (T4) had 75 and 100 seeds, respectively. A bucket with 50 L of water volume was used as the cultivation medium.

Preparation of Nutrient Film Technique

A total of 20 buckets were perforated on the sides to keep the water level constant, and then 10 net pots with a hanging model were assembled in a plastic bucket using a wire in a circle, and the net pot was filled with activated charcoal and rockwool. Following washing and drying, each container was filled with 50 L of water, and *Nitrobacter*,

as a probiotic (Nitro-Bac, Indonesia), with a density of 2 x 10^{14} as much as 0.01 ppm was added (Beauty et al., 2012). Furthermore, up to 50% of the net pot is filled with charcoal and rockwool. Activated charcoal is added to absorb dissolved gases, heavy metals, and odors in the water. The aquaponic system used in this study was the NFT system since the water continuously flowed over the roots of *B. chinensis* (Figure 1). NFT is an aquaponic system that continuously flows water over the plant's root from the fish tank (Setiawan, 2018).



Figure 1. Site of close system aquaponics: a = floating aquaponics design; b = fish of*Anabas testudineus*; c = rockwool media; d = net pot as rockwool media; e = charcoal; f = combination of the rockwool and charcoal in the net pot for*Brassica chinensis*installation; g = establishment of the aquaponic system

Animal and Plant Preparation

Before being stocked in each tank, the fish were acclimatized for physiological

adjustments to the new environment. Meanwhile, the *B. chinensis* seeds (Garuda Seed, Indonesia) were grown on wet rockwool media perforated with water and kept in a closed container until germinated. After germinating, the seed was sowed in direct sunlight for 1–2 weeks to allow roots to develop before being transferred to a net pot when it has four leaves.

Fish Observation Parameters

The fish observation parameters were survival rate, feed conversion rate (FCR), and specific growth rate determined using the formula according to Uddin et al. (2016). The fish's weight is determined using a scale (CAS MWP 300). The formulas were followed:

Survival rate (%) = $\frac{\text{Initial number of fish} - \text{Final number of fish}}{\text{Initial number of fish}} \times 100\%$ Feed conversion rate (FCR) = $\frac{\text{Feed fed (g)}}{\text{Fish weight gain}}$ Specific growth rate (%) = $\frac{\text{Final weight} - \text{Initial weight}}{\text{Day(s) of culture}} \times 100\%$

Plant Observation and Water Quality

Water quality parameters such as pH (AMTAST EC910, USA) and temperature (AMTAST EC910, USA) were checked daily in this study, while ammonia (NH₃), nitrite (NO₂⁻), and nitrate (NO₃⁻) (Hitachi, Japan), as well as DO (AMTAST EC910, USA) were checked once per week. Furthermore, the *B. chinensis*'s growth was calculated based on the number of leaves that grew, and the growth rate of stem height was measured with a vernier caliper (Kenmaster, Indonesia) with an accuracy of 0.05 mm.

Data Analysis

Duncan's multiple range test (DMRT) and analysis of variance (ANOVA) were used to determine the significant differences between each treatment in production parameters, such as survival rate and growth rate, as well as feed consumption rate. A level of significance of 0.05 was used to compare the differences between treatments. Principal component analysis (PCA) was used to correlate a water quality parameter and a specific growth rate of fish and plants. In addition, the results of the water quality and production parameters were used to determine the similarity of each treatment using clustering analysis.

RESULTS AND DISCUSSION

Specific Growth Rate

The result of the specific growth rate showed A. testudineus with different values (Table 2). The weekly growth rate is in Figure 2, with a boxplot of the initial and final length of A. testudineus. The first treatment (T1) differed significantly (p < 0.05) from the second (T2) and the third (T3). However, T1 was not significantly different (p > 0.05)from the fourth treatment (T4). The specific growth rate is the percentage of regular body weight in individuals (Hossain et al., 2012). The parameter was affected by the rate at which organisms consume and convert food into energy. Furthermore, space competition and DO were the limiting factors inhibiting growth (Anantharaja et al., 2017; Hossain et al., 2012; Khatune-Jannat et al., 2012). In this study, the specific growth rate of A. testudineus was found to be inversely proportional to solid density. T1 had the lowest specific growth rates with 1.35% or 0.06 g/ind/day. These results are the same as the growth rate carried out by Hanafie (2020), 1.14 g/ind/day in a bioflock system with a stocking density of 1 fish/L.

However, in this study, the best specific growth rate is greater than that of Agustinus and Minggawati (2020), as well as Hidayat et al. (2016), with respective values of 1.13, 1.8, and 1.72%. T2 had the highest (1.96%, or 0.12 g/ind/day). The specific growth rate of *A. testudineus* is quite low since it has a negative allometric growth pattern, where length increases faster than body weight (Kumar et al., 2013). Nonetheless, the best

results of this study were lower than the best treatment in Uddin's (2016) study of 2.52%. Furthermore, the high stocking density impacts the amount of feed provided (Lemae & Lasmi, 2019), resulting in high metabolic waste and organic content (Hossain et al., 2012). Fishes could absorb only about 25% of the feed, with the remaining 75% wasted in the water (Akbar et al., 2016). Feed waste mineralized by bacteria into NH₃ is toxic to the environment's waters (Gichana et al., 2018; Nuryadi et al., 2009). In high concentrations, NH₃ can damage gill tissue and reduce appetite (Liew et al., 2013). As a result, most energy is spent on adaptation rather than growth.

Table 2

The growth (mean±standard deviation), feed conversion rate (FCR), and survival rate of Anabas testudineus over eight weeks in a Nutrient Film Technique aquaponics system using Brassica chinensis

Parameters	Unit	Treatment 1	Treatment 2	Treatment 3	Treatment 4
Initial weight	g/ind	3.04 ± 0.05	3.27 ± 0.09	3.19 ± 0.04	3.13 ± 0.07
Final weight Initial biomass Final biomass	g/ind g g	$\begin{array}{c} 5.30 \pm 0.07 \\ 76.04 \pm 1.17 \\ 171.51 \pm 8.91 \end{array}$	$\begin{array}{c} 7.03 \pm 0.12 \\ 163.30 \pm 4.60 \\ 528.04 \pm 42.94 \end{array}$	$\begin{array}{c} 6.31 \pm 0.06 \\ 238.95 \pm 2.68 \\ 693.54 \pm 35.69 \end{array}$	$\begin{array}{c} 5.73 \pm 0.05 \\ 313.20 \pm 6.65 \\ 744.14 \pm 78.13 \end{array}$
Specific growth rate	%	$1.35\pm0.105^{\mathtt{a}}$	$1.96\pm0.15^{\rm b}$	$1.77\pm0.09^{\rm b}$	$1.44\pm0.17^{\mathtt{a}}$
Survival rate	%	$86.40\pm4.56^{\rm b}$	$88.00\pm4.69^{\text{b}}$	$84.60\pm4.38^{\text{ab}}$	$78.40\pm5.85^{\mathtt{a}}$
FCR	-	$1.77\pm0.09^{\text{a}}$	$1.31\pm0.13^{\circ}$	$1.63\pm0.09^{\text{ab}}$	$1.54\pm0.16^{\text{b}}$
Final feed consumption	g	202.97 ± 18.37	513.56 ± 24.88	735.69 ± 19.62	850.95 ± 48.34

Note. Treatments 1-4 = 25, 50, 75, and 100 fish/50 L with a rearing period of 60 days, respectively. Different superscripts in the same column show that there are significant differences (p < 0.05)

Survival Rate

There is no significant difference (p > 0.05) between the first (T1) and second (T2) treatments (Table 2). Meanwhile, the third (T3) and fourth (T4) treatments differ

significantly. T2 had the highest survival rate, followed by T3, T1, and T4. Decreasing water quality, stress, and disease are all factors that affect survival rates (Hu et al., 2015). The survival rate date indicated the

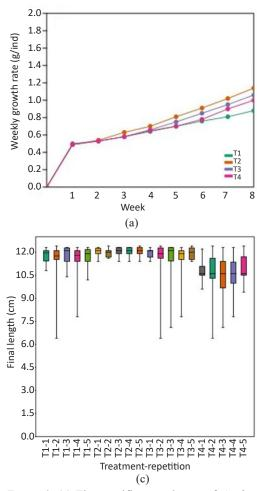
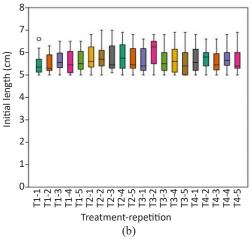


Figure 2. (a) The specific growth rate of *Anabas testudineus*, (b) box plot of the initial length of *A. testudineus*, and (c) box plot of the final length of *A. testudineus*

Note. Different colors in figures b and c are intended to make it easier to read the data. There were 5 biological replicates for 1 treatment. T1–T4 (Treatments 1-4) = 25, 50, 75, and 100 fish/50 L with a rearing period of 60 days, respectively

viability and tolerance of the fish. This study had the highest survival rate of 88%, higher than the research by Uddin (2016) with 83.33%. This result also showed that NFT aquaponics with *B. chinensis* for *A. testudineus* will increase the survival rate



because the previous research was carried out in a cage of a lake while this research was carried out with NFT aquaponics.

NFT aquaponics has the advantage of maintaining water balance and continuously reducing the waste produced by fish through low levels (Ebeling & Timmons, 2012; Hu et al., 2015). Aquaponic also has the advantage of being done in a narrow room and is not easily affected by environmental conditions such as rivers (closed system) (Krastanova et al., 2022). As with all treatments, the highest mortality rate occurred in the second week. It was caused by the increased amount of feed given, as well as the fact that B. chinensis' nitrification and filtration processes were not optimal. These findings indicated that each organism has a certain level of tolerance for changes in water quality (Zhang et al., 2019). A concentration of NH₃ greater than 3 ppm is toxic and causes mass death (Akbar et al., 2016; Zhang et al., 2019). However, the subsequent week's improvement in water quality was consistent with forming an ecosystem in the aquaponics system because roots are a medium for developing

nitrifying bacteria, and increasing plant size and number of roots can maximize NO₃⁻ absorption in water (Gichana et al., 2018; Mantelin & Touraine, 2004).

Feed Conversion Rate (FCR)

Table 2 shows that stocking density was not the only factor that had the most influence on the FCR value, where the best value (T2) is 1.31, followed by T4 and T3. On the other hand, the lowest stocking density (T1) resulted in the lowest FCR, affected by the way A. testudineus scavenges for food in groups (Zworykin, 2018). However, the value of the FCR in this study was classified as good for the Anabas genus, where the value was still better than that of Akbar et al. (2016) and Kohinoor et al. (2013), with the best FCR of 1.81 and 3.2, respectively. Controlled water quality through plant absorption improves fish appetite. Thus, the aquaponics system also increases the fish growth rate, fresh weight, and feed conversion efficiency (Yang & Kim, 2020).

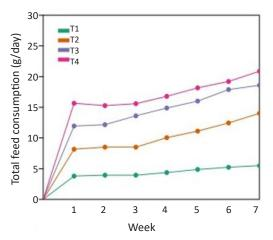


Figure 3. The daily feed consumption per week *Note.* T1–T4 (Treatments 1-4) = 25, 50, 75, and 100 fish/50 L with a rearing period of 60 days, respectively

The daily feed consumption per week is shown in Figure 3.

Water Quality Parameters

Table 3 shows that the temperature, pH, DO, NH_3 , NO_2^- , and NO_3 influence water quality parameters in cultivating A. testudineus and B. chinensis in the NFT aquaponic system. The average value of water quality parameters is still appropriate for the growth of A. testudineus. However, the parameters NH₃, NO₂⁻, and NO₃⁻ had values that exceeded the quality standard at periods. The metabolism of fish and feed residues causes this condition. Water quality plays an important role in aquaculture because water is a living medium for fish (Gichana et al., 2018). The results of temperature measurements in this study ranged from 27.41 to 27.60°C. This temperature is classified as suitable for the life of A. testudineus since temperatures <25°C can reduce fish appetite (Rahmadi et al., 2021; Zworykin, 2018). On the contrary, if the temperature is too high, it will cause the water to become denser, which reduces DO. Furthermore, the oxygen solubility in this study ranged from 4.78 to 5.30 ppm. DO is important in overhauling organic matter (bacteria) and fish respiration (Riedel et al., 2013). The oxygen level is still within the tolerance limits of A. testudineus (Akbar et al., 2016). DO solubility < 4 ppm can cause a decrease in appetite and the development of anaerobic bacteria (Mahasri et al., 2018).

On the other hand, the pH measurement in this study was 7.28-7.31. This value is within the optimal limit for the growth of A.

Anabas testudineus and Brassica chinensis in NFT Aquaponics

system					
Parameters	Unit	Treatment 1	Treatment 2	Treatment 3	Treatment 4
Temperature	°C	27.41 ± 0.14	27.60 ± 0.23	27.58 ± 0.18	27.50 ± 0.17
pН		7.28 ± 1.56	7.28 ± 1.56	7.28 ± 1.54	7.31 ± 1.88
Dissolved oxygen	mg/L	5.30 ± 0.52	4.90 ± 0.62	4.83 ± 0.51	4.78 ± 0.48
Ammonia	mg/L	0.06 ± 0.02	0.05 ± 0.02	0.08 ± 0.02	0.09 ± 0.03
Nitrite	mg/L	0.04 ± 0.01	0.04 ± 0.02	0.05 ± 0.01	0.06 ± 0.01
Nitrate	mg/L	6.07 ± 1.41	7.01 ± 1.29	5.63 ± 0.61	4.96 ± 0.76

Results of measuring the water quality during sixty days of culture in a Nutrient Film Technique aquape	onics
system	

Note. Treatments 1-4 = 25, 50, 75, and 100 fish/50 L with a rearing period of 60 days, respectively

testudineus (Akbar et al., 2016). Increasing the pH value affects the performance of nitrifying bacteria, causing high NH₃ and NO₂ values, which are harmful to fish (Hu et al., 2015; Khatune-Jannat et al., 2012). The pH value affects the development and growth of aerobic nitrification bacteria (Anantharaja et al., 2017), whereas probiotic bacteria are agents of decomposing organic matter in water. The accumulation of feed that is not utilized must be able to be decomposed by nitrifying bacteria so that it does not become toxic compounds (NH_3) . NH₃ in water is toxic because the ion is uncharged and soluble in fat, so it can easily enter biological membranes, and the threshold limit in aquaculture waters ranges from <0.1 ppm (Liew et al., 2013). Meanwhile, NH₃ concentration in this study ranged from 0.05 to 0.09 ppm, which is still within range. In some fish species, NH₃ concentration >0.07 ppm can damage fish tissue and cause death.

Table 3

However, the limiting value for NH₃ toxicity depends on the species, size, metal,

and active compound (Liew et al., 2013). The research found that the highest NH₃ concentration value was in the second week. It was suspected that the role of bok choy in absorbing NH₃ was not optimal (Wu et al., 2019). Furthermore, the measurement of NO₂⁻ concentration in the study was 0.04–0.06 ppm. NO_2^- is the result of the oxidation of NH₃ in the NO₂⁻ stage carried out by Nitrosomonas bacteria (Vadivelu et al., 2007). This value is still within the threshold for A. testudineus cultivation. NO₂⁻ concentration increased in the second week because of the low water temperature and the minimal development of NO_3^{-1} microbial populations (Maidie et al., 2015). Furthermore, the concentration of NO₃⁻ in this study was 4.96-7.01 ppm. Based on the Indonesian Government Regulation No. 82/2001, this value is classified as safe for fish aquaculture activities (Tallar & Suen, 2016). NO_3 concentrations that exceed the threshold cause eutrophication and stimulate phytoplankton blooms.

Growth of B. chinensis

The growth rate of B. chinensis showed a significant difference (p < 0.05) between the T4 with T1, T2, and T3 (Table 4). On the other hand, there was no significant difference between the three treatments (T1, T2, and T3). The best B. chinensis plant height was found in the T4 with 20.7 ± 0.90 cm and the lowest in T1 with a value of 19.18 ± 0.25 cm. The leaf amount also showed a significant difference (p < 0.05). There was not a significant difference in T4 (10.68 ± 0.28) with T3 (10.26 ± 0.43) , but significantly different with T1 (9.12 ± 0.15) and T2 (10.16 \pm 0.32). The best number of B. chinensis plants was found in the T4; the lowest was T1. This result indicated that higher fish density would decrease the fish growth but increase the plant growth in aquaponics. It can be caused by a variety

of factors, such as poor seedlings, the lack of light, nutrient availability, and pests (Harahap et al., 2020; Nuryadi et al., 2009; Wang et al., 2022). Nutrient availability is the key factor since higher fish density will increase the nutrients in the water from the feces, fish excreta, or uneaten feed (Bao et al., 2019). The effect of low stocking densities results in organic matter that is not optimal for *B. chinensis* as nutrients (Silva et al., 2017). Brassica chinensis is an oriental vegetable that grows well in tropical regions. Its local market price is higher, and it has a fibrous taproot that can reach 3-5 cm (Silva et al., 2017). Brassica chinensis' growth rate (Figure 4) is influenced by nutrient availability in water and absorption ability (Harahap et al., 2020; Wang et al., 2022).

Table 4

Measurement of the growth (mean standard deviation) of stem height and number of leaves from Brassica chinensis during sixty days of culture in a Nutrient Film Technique aquaponics system

Parameters	Unit	Treatment 1	Treatment 2	Treatment 3	Treatment 4
Initial stem height	cm	4.12 ± 0.11	4.38 ± 0.11	4.22 ± 0.19	4.22 ± 0.08
Final stem height	cm	$19.18\pm0.20^{\mathtt{a}}$	$19.22\pm0.05^{\mathtt{a}}$	$19.40\pm1.18^{\mathtt{a}}$	$20.74\pm0.90^{\text{b}}$
Initial number	leaf	3.54 ± 0.09	3.86 ± 0.05	3.72 ± 0.10	3.7 ± 0.14
Final number	leaf	$9.12\pm0.15^{\mathtt{a}}$	$10.16\pm0.32^{\text{b}}$	$10.26\pm0.43^{\circ}$	$10.68\pm0.28^{\circ}$

Note. Treatments 1-4 = 25, 50, 75, and 100 fish/50 L with a rearing period of 60 days, respectively. Different superscript letters denote statistically significant treatment differences (p < 0.05). Only the final results were examined by statistic

This study found a correlation between water quality parameters and a specific growth rate of fish and plants. PCA presents the relationship of water quality in Figure 5a. The data showed that DO, NH₃, and NO₂⁻ affect the performance of *A. testudineus* while temperature and NO_3^- affect the growth of *B. chinensis*. DO is an important element for growth because oxygen plays a role in respiration and metabolic processes in fish (Little et al., 2020). When the DO concentration decreased, respiration and

Anabas testudineus and Brassica chinensis in NFT Aquaponics

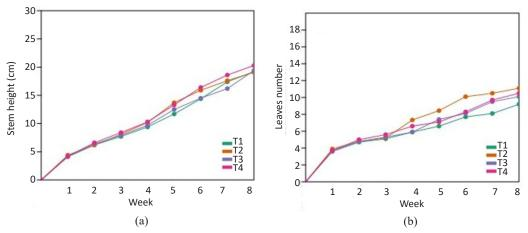


Figure 4. (a) The growth of stem (cm) from weekly sampling during eight weeks, (b) The growth of leaf from weekly sampling during eight weeks

Note. T1-T4 (Treatments 1-4) = 25, 50, 75, and 100 fish/50 L with a rearing period of 60 days, respectively

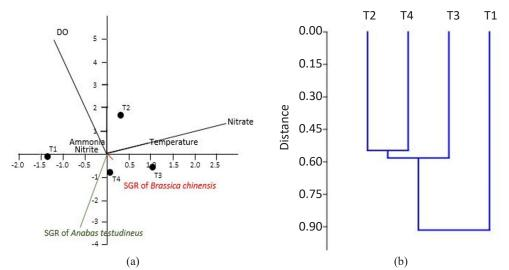


Figure 5. (a) Scatter plot correlation between water quality by principal component analysis; (b) Clustering treatment

Note. SGR = Specific growth rate; T1–T4 (Treatments 1-4) = 25, 50, 75, and 100 fish/50 L with a rearing period of 60 days, respectively

feeding activity also decreased. It causes the growth rate to decrease, and the possibility of disease attacks increases. NH₃ can also affect fish growth because it can cause stress for fish in the waters. When stressed, fish will use the nutrients in their bodies to survive, so their growth is not optimal

(Xu et al., 2021). NO_2^- can reduce growth by increasing methemoglobin formation, disrupting osmoregulation, and changing normal physiology (Ciji & Akhtar, 2020). Temperature can affect the plant since high temperatures cause heat stress and slow growth (Hinojosa et al., 2019). NO_3 has a role as a signal molecule for plant metabolism, physiology, growth, and development (Vega et al., 2019).

The results of the water quality and production parameters were used to determine the similarity of each treatment using clustering analysis (Figure 5b). The results showed that T2 and T4 were the best results. However, the growth of B. chinensis was not the highest for 50 fish/ tank, while the growth of A. testudineus was not the highest for 100 fish/tank. Higher fish stocking density resulted in a slower fish growth rate but a faster plant growth rate. Nutrient availability is the key factor since higher fish density will increase the nutrients in the water from the feces, fish excreta, or uneaten feed (Bao et al., 2019). The effect of low stocking densities results in organic matter that is not optimal for *B*. chinensis as nutrients (Silva et al., 2017).

CONCLUSION

Stocking density influenced the growth rate, FCR, and survival rate of *A. testudineus* and *B. chinenses* cultured in closed aquaponics. The treatment with a stocking density of 50 and 100 fish/tank showed the best results. However, the growth of *B. chinensis* was not the highest for 50 fish/tank, while the growth of *A. testudineus* was not the highest for 100 fish/tank. Higher fish stocking density resulted in a slower fish growth rate but a faster plant growth rate. Higher fish stocking density indicated more organic matter. The amount of organic matter absorbed by plant roots is the factor of *B. chinensis's* growth speed.

ACKNOWLEDGEMENTS

The authors express their gratitude to the School of Health and Life Science (SIKIA), Universitas Airlangga, Indonesia as the funder of our research with the grand number of Keputusan Rektor No. 477/UN3/2021. The authors also express gratitude to King Abdulaziz University, Saudi Arabia; Gorontalo State University and Lampung University, Indonesia for the collaboration and access to finish this research.

REFERENCES

- Agustinus, F., & Minggawati, I. (2020). Pertumbuhan ikan betok (*Anabas Testudineus*) yang dipelihara menggunakan hapa di kolam tanah [Growth of climbing perch (*Anabas testudineus*) reared using hapa in earthen ponds]. Jurnal Ilmu Hewani Tropika, 8(2), 89-92.
- Ahmadi, A., Lilimantik, E., & Mahreda, E. S. (2021). Marketing efficiency of the climbing perch (Anabas testudineus) cultured with bioflock system. Egyptian Journal of Aquatic Biology and Fisheries, 25(2), 561-572. https://doi. org/10.21608/EJABF.2021.165912
- Ahmed, G. U., Rahman, M. M., Alam, M. N., Alam, M. B., & Sarker, B. (2015). Impact of stocking density on growth and production performance of Vietnamese koi (*Anabas testudineus*) in semiintensive culture system at Muktaghasa region of Mymensingh district. *Research in Agriculture Livestock and Fisheries*, 2(2), 335-341. https:// doi.org/10.3329/ralf.v2i2.25019
- Akbar, J., Mangalik, A., & Fran, S. (2016). Application of fermented aquatic weeds in formulated diet of climbing perch (*Anabas testudineus*). *International Journal of Engineering Research* and Science, 2(5), 240-243.
- Albani, R. I., Budiardi, T., Hadiroseyani, Y., & Ekasari, J. (2023). The production performance

of Nile tilapia *Oreochromis niloticus* and mineral balance in aquaponic, biofloc, and aquabioponic culture systems. *Jurnal Akuakultur Indonesia*, 22(1), 66-79. https://doi.org/10.19027/jai.22.1.66-79

- Anantharaja, K., Mohapatra, B. C., Pillai, B. R., Kumar, R., Devaraj, C., & Majhi, D. (2017). Growth and survival of climbing perch, *Anabas* testudineus in Nutrient Film Technique (NFT) aquaponics system. International Journal of Fisheries and Aquatic Studies, 5(4), 24-29.
- Bao, W., Zhu, S., Jin, G., & Ye, Z. (2019). Generation, characterization, perniciousness, removal and reutilization of solids in aquaculture water: A review from the whole process perspective. *Reviews in Aquaculture*, 11(4), 1342-1366. https://doi.org/10.1111/raq.12296
- Beauty, G., Yustiati, A., & Grandiosa, R. (2012). Pengaruh dosis mikroorganisme probiotik pada media pemeliharaan terhadap kelangsungan hidup dan pertumbuhan benih mas koki (*Carassius auratus*) dengan padat penebaran berbeda [The effect of the dose of probiotic microorganisms on maintenance media on the survival and growth of goldfish (*Carassius auratus*) with different stocking densities]. *Jurnal Perikanan Kelautan*, 3(3), 1-6.
- Ciji, A., & Akhtar, M. S. (2020). Nitrite implications and its management strategies in aquaculture: A review. *Reviews in Aquaculture*, 12(2), 878-908. https://doi.org/10.1111/raq.12354
- Ebeling, J. M., & Timmons, M. B. (2012). Recirculating aquaculture systems. Aquaculture production systems, 245-277. In J. H. Tidwell (Ed.), Aquacultrue production system (pp. 245-277). Wiley-Blackwell. https://doi. org/10.1002/9781118250105.ch11
- Gichana, Z. M., Liti D., Waidbacher, H., Zollitsch, W., Drexler, S., & Waikibia, J. (2018). Waste management in recirculating aquaculture system through bacteria dissimilation and plant assimilation. *Aquaculture International*, 26, 1541-1572. https://doi.org/10.1007/s10499-018-0303-x

- Hadiroseyani, Y., Diatin, I., Faozar, M. F., & Vinasyiam, A. (2023). Nursery of bonylip barb fish Osteochilus hasselti in an aquaponics system. Jurnal Akuakultur Indonesia, 22(1), 55-65. https://doi.org/10.19027/jai.22.1.55-65
- Hanafie, A. (2020). Laju pertumbuhan ikan papuyu (Anabas testudineus Bloch) sistem bioflok dengan sumber probiotik yang berbeda [Growth rate of papuyu fish (Anabas testudineus Bloch) biofloc system with different probiotic sources]. Prosiding Seminar Nasional Lingkungan Lahan Basah, 5(2), 104-112.
- Harahap, M. A., Harahap, F., & Gultom, T. (2020). The effect of Ab mix nutrient on growth and yield of pak choi (*Brassica chinensis* L.) plants under hydroponic wick system condition. In *Journal* of *Physics: Conference Series* (Vol. 1485, No. 1, p. 012028). IOP Publishing. https://doi. org/10.1088/1742-6596/1485/1/012028
- Hidayat, R., Carman, O., & Alimuddin. (2016). Sexual dimorphism related to growth in climbing perch Anabas testudineus. Jurnal Akuakultur Indonesia, 15(1), 8-14. https://doi.org/10.19027/ jai.15.8-14
- Hinojosa, L., Matanguihan, J. B., & Murphy, K. M. (2019). Effect of high temperature on pollen morphology, plant growth and seed yield in quinoa (*Chenopodium quinoa* Willd.). *Journal* of Agronomy and Crop Science, 205(1), 33-45. https://doi.org/10.1111/jac.12302
- Hossain, M. A., Sultana, Z., Kibria, A. S. M., & Azimuddin, K. M. (2012). Optimum dietary protein requirement of a Thai strain of climbing perch, *Anabas testudineus* (Bloch, 1792) fry. *Turkish Journal of Fisheries and Aquatic Sciences*, *12*(2), 217-224. https://doi. org/10.4194/1303-2712-v12 2 04
- Hu, Z., Lee, J. W., Chandran, K., Kim, S., Brotto, A. C., & Khanal, S. K. (2015). Effect of plant species on nitrogen recovery in aquaponics. *Bioresource Technology*, 188, 92-98. https://doi. org/10.1016/j.biortech.2015.01.013

Pertanika J. Trop. Agri. Sci. 46 (4): 1375 - 1390 (2023)

- Khatun, D., Hossain, M. Y., Rahman, M. A., Islam, M. A., Rahman, O., Abul, M., Azad, M. A.
 K., Sarmin, M. S., Parvin, M. F., Tausif, A., Haque, A. T. U., Mawa, Z., & Hossain, M.
 A. (2019). Life-history traits of the climbing perch *Anabas testudineus* (Bloch, 1792) in a wetland ecosystem. *Jordan Journal of Biological Sciences*, *12*(2), 175-182.
- Khatune-Jannat, M., Rahman, M. M., Bashar, M.
 A., Hasan, M. N., Ahamed, F. & Hossain, M. Y.
 (2012). Effects of stocking density on survival, growth and production of Thai climbing perch (*Anabas testudineus*) under fed ponds. *Sains Malaysiana*, 41(10), 1205-1210.
- Kohinoor, A. H. M., Islam, A. K. M. S., Jahan, D. A., Zaher, M., & Hussain, M. G. (2007). Monoculture of climbing perch, Thai koi, *Anabas* testudineus (Bloch) under different stocking densities at on-farm. *Bangladesh Journal of* Fisheries Research, 11(2), 173–180.
- Kohinoor, A. H. M., Islam, M. S., Jahan, D. A., Khan, M. M., & Hussain, M. G. (2013). Growth and production performances of crossbred climbing perch koi, *Anabas testudineus* in Bangladesh. *International Journal of Agricultural Research, Innovation and Technology*, 2(1),19-25. https:// doi.org/10.3329/ijarit.v2i1.13990
- Kohinoor, A. H. M., Jahan, D. A., Khan, M. M., Ahmed, S. U., & Hussain, M. G. (2009). Culture potentials of climbing perch, *Anabas testudineus* (Bloch) under different stocking densities at semi-intensive management. *Bangladesh Journal of Fisheries Research*, 13(2), 115-120.
- Krastanova, M., Sirakov, I., Ivanova-Kirilova, S., Yarkov, D., & Orozova, P. (2022). Aquaponic systems: Biological and technological parameters. *Biotechnology and Biotechnological Equipment*, 36(1), 305-316. https://doi.org/10.1 080/13102818.2022.2074892
- Kumar, K., Lalrinsanga, P. L., Sahoo, M., Mohanty, U. L., Kumar, R., & Sahu, A. K. (2013). Lengthweight relationship and condition factor of *Anabas testudineus* and *Channa* species under different culture systems. World Journal of Fish

and Marine Sciences, 5(1), 74-78. https://doi. org/10.5829/idosi.wjfms.2013.05.01.64201

- Lemae., & Lasmi, L. (2019). Studi pengaruh kemunduran mutu terhadap kandungan gizi ikan Betok (*Anabas testudineus*) dari daerah Mandor [Study of the effect of quality deterioration on the nutritional content of climbing perch (*Anabas testudineus*) from the Mandor area]. *Jurnal Ilmu Perikanan*, 8(1), 20-26. https://doi.org/10.26618/ octopus.v8i1.2491
- Liew, H. J., Sinha, A. K., Nawata, C. M., Blust, R., Wood, C. M., & De Boeck, G. (2013). Differential responses in ammonia excretion, sodium fluxes and gill permeability explain different sensitivities to acute high environmental ammonia in three freshwater teleosts. *Aquatic Toxicology*, *126*, 63-76. https://doi.org/10.1016/j. aquatox.2012.10.012
- Little, A. G., Loughland, I., & Seebacher, F. (2020). What do warming waters mean for fish physiology and fisheries? *Journal of Fish Biology*, 97(2), 328-340. https://doi.org/10.1111/ jfb.14402
- Mahasri, G., Saskia, A., Apandi, P. S., Dewi, N. N., & Usuman, N. M. (2018). Development of an aquaculture system using nanobubble technology for the optimation of dissolved oxygen in culture media for nile tilapia (*Oreochromis niloticus*). In *IOP Conference Series: Earth and Environmental Science* (Vol. 137, No. 1, p. 012046). IOP Publishing. https://doi. org/10.1088/1755-1315/137/1/012046
- Maidie, A., Sumoharjo., Asra, S. W., Ramadhan, M., & Hidayanto, D. N. (2015). Pengembangan pembenihan ikan betok (*Anabas testudineus*) untuk skala rumah tangga [Development of climbing perch (*Anabas testudineus*) breeding for household scale]. *Media Akuakultur*, 10(1), 31-37. https://doi.org/10.15578/ma.10.1.2015.31-37
- Mantelin, S., & Touraine, B. (2004). Plant growthpromoting bacteria and nitrate availability: Impacts on root development and nitrate uptake. *Journal of Experimental Botany*, 55(394), 27-34. https://doi.org/10.1093/jxb/erh010

Pertanika J. Trop. Agri. Sci. 46 (4): 1375 - 1390 (2023)

- Nuryadi., Sutrisno., & Puspaningsih, D. (2009). Fitoremediasi kolam pemeliharaan ikan dengan memanfaatkan sayuran [Phytoremediation of fish rearing ponds using vegetables]. *Media Akuakultur*, 4(1), 50-53. https://doi.org/10.15578/ ma.4.1.2009.50-53
- Putra, D. F., Fanni, M., Muchlisin, Z. A., & Abbas, M. A. (2016). Growth performance and survival rate of climbing perch (*Anabas testudineus*) fed *Daphnia* sp. enriched with manure, coconut dregs flour and soybean meal. *Aquaculture, Aquarium, Conservation and Legislation, 9*(5), 944-948.
- Rahmadi, R., Syahril, A., Nur, F. M., Maulida, S., & Muchlisin, Z. A. (2021). Embryogenesis of climbing perch fish *Anabas testudineus* (Bloch 1792) at incubation temperature of 28°C. In *IOP Conference Series: Earth and Environmental Science* (Vol. 869, No. 1, p. 012061. IOP Publishing. https://doi.org/10.1088/1755-1315/869/1/012061
- Resh, H. M. (2022). Hydroponic food production: A definitive guidebook for the advanced home gardener and the commercial hydroponic grower (8th ed.). CRC Press. https://doi. org/10.1201/9781003133254
- Riedel, T. E., Berelson, W. M., Nealson, K. H., & Finkel, S. E. (2013). Oxygen consumption rates of bacteria under nutrient-limited conditions. *Applied and Environmental Microbiology*, 79(16), 4921-4931. https://doi.org/10.1128/ AEM.00756-13
- Setiawan, N. D. (2018). Otomasi pencampur nutrisi hidroponik sistem NTF (Nutrient Film Technique) berbasis Arduino Mega 2560 [Automation of hydroponic nutrient mixing NTF (Nutrient Film Technique) system based on Arduino Mega 2560]. Jurnal Teknik Informatika UNIKA Santo Thomas, 3(2), 78-82. https://doi. org/10.17605/jti.v3i2.292
- Silva, L., Escalante, E., Valdés-Lozano, D., Hernández, M., & Gasca-Leyva, E. (2017). Evaluation of a semi-intensive aquaponics system, with and without bacterial biofilter in a tropical location. *Sustainability*, 9(4), 592. https://doi.org/10.3390/ su9040592

- Subhasmita, C., Tripathy, M. K., Nanda, S., Patra, S. K., Sahu, B., Pattanaik, S. S., & Rout, S. K. (2021). Optimization of stocking density and its effects on climbing perch (*Anabas* testudineus) cum spinach (*Spinacia oleracea*) based aquaponic system. Journal of The Inland Fisheries Society in India, 53(3-4), 143-150.
- Susila, N. (2016). Pengaruh padat penebaran terhadap kelangsungan hidup larva ikan Betok (*Anabas testudineus*) yang dipelihara dalam baskom [Effect of stocking density on the survival rate of climbing perch larvae (*Anabas testudineus*) reared in container]. *Journal of Tropical Animal Science*, 5(2), 72-75.
- Tallar, R. Y., & Suen, J.-P. (2016). Aquaculture Water Quality Index: A low-cost index to accelerate aquaculture development in Indonesia. *Aquaculture International*, 24, 295-312. https:// doi.org/10.1007/s10499-015-9926-3
- Uddin, K. B., Moniruzzaman, M., Bashar, M. A., Basak, S., Islam, A. K. M. S., Mahmud, Y., Lee, S., & Bai, S. C. (2016). Culture potential of Thai climbing perch (*Anabas testudineus*) in experimental cages at different stocking densities in Kaptai Lake, Bangladesh. *Aquaculture*, *Aquarium, Conservation and Legislation*, 9(3), 564-573.
- Vadivelu, V. M., Keller, J., & Yuan, Z. (2007). Free ammonia and free nitrous acid inhibition on the anabolic and catabolic processes of *Nitrosomonas* and *Nitrobacter. Water Science* and Technology, 56(7), 89-97. https://doi. org/10.2166/wst.2007.612
- Vega, A., O'Brien, J. A., & Gutiérrez, R. A. (2019). Nitrate and hormonal signaling crosstalk for plant growth and development. *Current Opinion in Plant Biology*, 52, 155-163. https://doi. org/10.1016/j.pbi.2019.10.001
- Wang, C., Yue, L., Cheng, B., Chen, F., Zhao, X., Wang, Z., & Xing, B. (2022). Mechanisms of growth-promotion and Se-enrichment in *Brassica chinensis* L. by selenium nanomaterials: Beneficial rhizosphere microorganisms, nutrient availability, and photosynthesis. *Environmental*

Pertanika J. Trop. Agri. Sci. 46 (4): 1375 - 1390 (2023)

Science: Nano, *9*, 302-312. https://doi. org/10.1039/D1EN00740H

- Wibisono, V., & Kristyawan, Y. (2021). An efficient technique for automation of the NFT (Nutrient Film Technique) hydroponic system using Arduino. *International Journal of Artificial Intelligence and Robotics*, 3(1), 44-49. https:// doi.org/10.25139/ijair.v3i1.3209
- Wu, W., Gao, H., Chen, H., Fang, X., Han, Q., & Zhong, Q. (2019). Combined effects of aqueous chlorine dioxide and ultrasonic treatments on shelf-life and nutritional quality of bok choy (*Brassica chinensis*). *LWT*, 101, 757-763. https:// doi.org/10.1016/j.lwt.2018.11.073
- Xu, Z., Cao, J., Qin, X., Qiu, W., Mei, J., & Xie, J. (2021). Toxic effects on bioaccumulation, hematological parameters, oxidative stress, immune responses and tissue structure in fish exposed to ammonia nitrogen: A review. *Animals*, 11(11), 3304. https://doi.org/10.3390/ ani11113304

- Yang, T., & Kim, H.-J. (2020). Effects of hydraulic loading rate on spatial and temporal water quality characteristics and crop growth and yield in aquaponic systems. *Horticulturae*, 6(1), 9. https://doi.org/10.3390/horticulturae6010009
- Zhang, W., Xie, H. Q., Li, Y., Jin, T., Li, J., Xu, L., Zhou, Z., Zhang, S., Ma, D., Hahn, M. E., & Zhao, B. (2019). Transcriptomic analysis of *Anabas testudineus* and its defensive mechanisms in response to persistent organic pollutants exposure. *Science of The Total Environment*, 669, 621-630. https://doi.org/10.1016/j. scitotenv.2019.02.440
- Zworykin, D. D. (2018). The behavior of climbing perch, *Anabas testudineus*, with novel food in individual and social conditions. *Journal of Ichthyology*, 58, 260–264. https://doi. org/10.1134/S0032945218020169